ROBOLUTION PRO

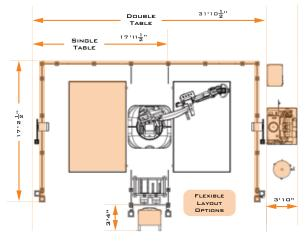
KEY FEATURES

Cutting Table Size	90" x 144" (Tilt tables optional)
Upgradeable	Single table setup can be upgraded to dual as your business grows
Saw Motor	26 HP Saccardo Motor w/ Variable Frequency Drive (VFD) 0 - 2,500 RPM
WaterJet	H2O Jet 50 HP/ 60,000 PSI Upgradeable to 100 HP/ 90,000 PSI
Flexible Programming	Programming at machine. Programming from office. Barcode scanning available.
Vein Matching	VeinMatch software included with machine at no charge, Slabsmith compatible
Kuka Robot	Requires virtually no maintenance for 10,000 hours of operation, limiting downtime and increasing productivity
Legendary Customer Service	US Service. Next day parts

UTILITY REQUIREMENTS

Power	480V, 3 PHASE, 80 AMPS (Robot) 480V, 3 PHASE, 100 AMPS (Pump)
Air	5 CFM @ 85-100 PSI (Robot) 3 CFM @ 60-100 PSI (Garnet System)
Water	4 GPM @ 40 PSI (WaterJet) 5 GPM @ 35 PSI (Saw Water) 2-4 GPM @ 35 PSI (Pump Cooling)


STANDARD LAYOUT



AMERICAN STONE AUTOMATION


WWW.BACASYSTEMS.COM | 101 PREMIER DRIVE (855) 847-7330 ORION TOWNSHIP, MI 48359





ROBOLUTION PRO

RELIABILITY YOU TRUST



*SAW USED TO MAXIMIZE SPEED *WATERJET IS ONLY USED FOR NON-LINEAR CUTS & ELIMINATING BLADE OVERTRAVEL

SawJet produces fully shaped parts including sinks, arcs and faucets all in one machine. Average kitchen cut and shaped in 17 minutes.

VEIN MATCHING

CAMERA & VEIN MATCHING TECHNOLOGY

Camera takes calibrated photos for general part placement and VeinMatch. VeinMatch software included, slabsmith compatible.

BACA

3 SIDES OF ACCESS

144" x 90" cutting tanks have 3 sides of access. For faster and easier material loading/unloading.

- Save up to 20% on material and at least 70% on labor
- Small footprint, upgradable to second table to double production
- Fastest, most productive and accurate SawJet available
- Lowest cost of ownership of ANY SawJet